

Galltec Mess- und Regeltechnik GmbH

D-71145 Bondorf • Germany
Tel. +49 7457 9453-0 • Fax +49 7457-3758
E-Mail: sensoren@galltec.de • www.galltec-mela.de

MELA Sensortechnik GmbH

D-07987 Mohlsdorf-Teichwolframsdorf • Germany Tel. +49 3661 6 27 04-0 • Fax +49 3661 6 27 04-20 E-Mail: mela@melasensor.de • www.galltec-mela.de





Product info sheet Room humidistat

with Polyga® measuring element with adjusting knob inside the housing

HG120 HG120-i

Type Survey

Туре	Order no.	Type of contact
HG120	42042011	changeover contact: 1 x max. 5 A
HG120-i	42042012	changeover contact: 1 x max. 5 A with internal scale
HG12010A	42043011	changeover contact: 1 x max. 10 A

Technical Data

measuring elementPolyga®-meas	uring element, water resistant
control range	40 90 % RH
lifetime	> 6.000 breaking cycles

microswitch with silver contact

max. breaking capacity		
ohmic load, dehumidifying	5 A	250 V AC
ohmic load, humidifying		
inductive load (power factor > 0,8)		
min. switching current		. 100 mA ¹⁾

optional microswitch with silver contact up to 10 A

max. breaking capacity		
ohmic load, dehumidifying	10 A	250 V AC
ohmic load, humidifying	ЗА	250 V AC
inductive load (power factor > 0,8)		
min. switching current		. 100 mA1)

optional microswitch with gold contact

max. breaking capacity	100 mA	250 V AC
min. switching current		1 mA ¹⁾

not relevant when switching high resistance loads (>10 kOhm) e.g. logic levels

Please consider the notes on voltage.

influence of	temperature
rof to 2	2°C

ref. to 23°C	≤ ± 0.2%RH/K
typ. response time t_{50} at $v = 2$ m/s	1.2 min
allowable ambient temperature	00°C
air-speed	
installation altitude	≤ 4.000 m above sea level
fixing	slots in housing base
mounting position slots rig	ght-angled to wind direction
contacting	connecting terminals
action	1.C.L
rated impulse voltage	4 kV
ball indentation test for temperature	92°C
housing	solid plastic, light grey
protective system	IP20
degree of pollution	2
dimensions	
weight	120 g

Description of the humidistat

The humidity measuring element which is manufactured by Galltec under the name Polyga®, consists of several plastic fabric bands .The fibres are provided with hygroscopic characteristics by a special process. The measuring element adsorbs and desorbs moisture. The effect, swelling predominantly in longitudinal direction, is transmitted via a lever system to a microswitch with a small switching distance. The measuring element responds to the change in air humidity. It is possible to adjust the lever system by setting the adjustment knob so that the microswitch is actuated when the set air humidity is reached.

Application

The humidistat type **HG120** is used as an on-off controller to control the relative air humidity. It can be used to control air humidifiers and dehumidifiers in offices and computer rooms. Other areas of use are storage of foodstuffs and luxury foods, cooling rooms for fruit and vegetables, greenhouses for gardening use, the textile industry, the paper and printing industry, the film industry and hospitals.

The room humidistat **HG120-i** is designed so that the adjusting knob and the scale are inside the housing. This makes unauthorized manipulation by third parties more difficult.

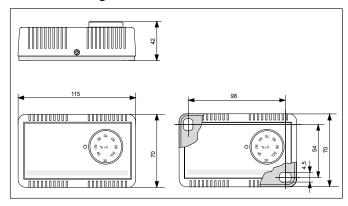
applied directives / standards

low-voltage directive 2014/35/EU EMC directive 2014/30/EU DIN EN 60730-1:2012-10 DIN EN 60730-2-13:2018-09

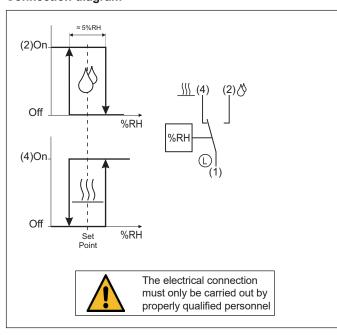
Notes on voltage

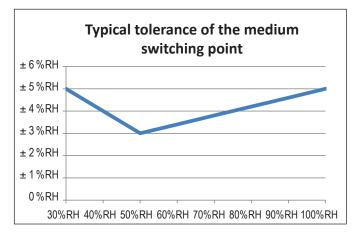
The measurement location of the humidity controller should be selected such that there is no build-up of condensate on or in the device. There is a risk of voltage arcing in the event of water condensation on the microswitch or connecting terminals which might destroy the controller. Particularly operating with a voltage higher than 48V may endanger people. The humidity controller should be used up to a maximum of 95 % RH.

Dimensions diagram



Connection diagram





1-point-adjustment at 48 % RH/23 °C Long-term drift: ≤±1 % RH p.a.

Typical switching differential with typical tolerance

Setpoint value humidity	Switching differential	Tolerance
50 % RH	5%RH	±1,5%RH
60 % RH	4%RH	±1,5%RH
70 % RH	4%RH	±1,5%RH
80 % RH	3%RH	±1%RH
90 % RH	3%RH	±1%RH

Mounting

has to be carried out by properly qualified personnel

- The humidistat must not come into direct contact with water, e.g. splashed water when cleaning the climatic chamber etc.
- The mounting location should be chosen so that a representative measurement of the air humidity can be guaranteed, i.e. the humidity readings at the mounting location should correspond to those in the room as far as possible.
- The humidistat should be exposed to the flow of air.
- When mounting the humidistat on a patress, avoid external air getting onto the humidity measuring element of the humidistat by sealing it appropriately.

The fan shaped measuring element is accomodated inside the housing and must be protected against coarse dust, dirt and water. The humidistats are designed for pressureless systems. The installation location must be selected so that condensed water cannot enter the inside of the housing. The installation position preferably with ventilation slots at right-angles to wind direction.

Cleaning instruction

1. Disconnect the device from the power supply

2. Remove the cover. Clean the cord shaped measuring element using a soft brush and clean water. Do not use a detergent as it cannot be dispersed.

It is important that no water is allowed to get onto the other components, particularly microswitches, terminals or printed circuit boards.

3. Air drying. Do not use warm or hot air (hair dryer).

Maintenance

The measuring element is maintenance-free in pure ambient air. Aggressive media containing solvent can cause measuring errors depending on the type and concentration. Deposits which eventually form a water-repellent film over the measuring element are harmful (such as resin aerosols, lacquer aerosols, smoke deposits etc.).

Physical influence of temperature on the relative air humidity

at a temperature fluctuation of $\pm 1 \, \text{K}$ referred to various room temperatures.

	10 °C	20 °C	30 °C	50 °C
10%RH	±0,7%RH	±0,6%RH	±0,6%RH	±0,5%RH
50 % RH	±3,5%RH	±3,2%RH	±3,0%RH	±2,6%RH
90 % RH	±6,3%RH	±5,7%RH	±5,4%RH	±4,6%RH

It is thus of extreme importance that the temperature is constant for measurements of the relative air humidity. The air must be homogenous.

Contact with the inner parts of the humidistat nullifies the warranty.